
CHEST FP7-611333



Collective enHanced Environment for Social Tasks

Deliverable D1.2

Management web site (M3)

Responsible Partner:	ENG
Status-Version:	Final – v1.0
Date:	17/02/2014
EC Distribution:	Public

Project Title: CHEST Contract No. FP7-611333 Project Coordinator: Engineering Ingegneria Informatica S.p.A.

Page 1 of 16

www.chest-project.eu

Project Number:	FP7-611333
Project Title:	CHEST

Title of Deliverable:	Management web site (M3)
Date of Delivery to the EC:	31/12/2013

Workpackage responsible for the Deliverable:	WP1 –Management
Editor(s):	PNO Consultants Limited
Contributor(s):	Engineering Ingegneria Informatica S.p.A.
Reviewer(s):	All Partners
Approved by:	Project Coordinator

Abstract:	The purpose of this document is to present the Management web site.
	In order to keep project documentation udpated and available to all partners, a special section was set up as a Project Management web site at the following address: www.innovation-place.eu . That section is accessible only to authorised project partners and will serve as the CHEST document repository.

Project Title: CHEST Corolinator: Engineering Ingegneria Informatica S.p.A.

Document Description

Document Revision History

Version	Date	Modifications Introduced	
		Modification Reason	Modified by
v.0.1	15/01/2014	Table of contents	ENG
v.0.2	28/01/2014	Final version	PNO
v1.0	17/01/2014	Quality review	ENG

Project Title: CHEST Contract No. FP7-611333
Project Coordinator: Engineering Ingegneria Informatica S.p.A. www.chest-project.eu

Page 3 of 16

Table of Contents

1	EXE	CUTIVE SUMMARY	7
2	MA	NAGEMENT WEB SITE	7
	2.1	ACCESS POLICY	7
		REGISTRATION	
	2.3	AUTENTHICATION	8
	2.4	TECHNOLOGY	8
	2.5	FUNCTIONALITY	9
	2.6 SE	ECTIONS OF CONTENTS	10
	2.6.1	PROJECT DOCUMENT SECTION	10
	262	TOOLS FOR MANAGEMENT	12

List of Tables

Not applicable in this document

Project Title: CHEST Contract No. FP7-611333
Project Coordinator: Engineering Ingegneria Informatica S.p.A. www.chest-project.eu

Page 5 of 16

List of Figures

Figure 1 - CHEST partner login	Page 7
Figure 2 - Project partners	Page 10
Figure 3 - Project document file structure	Page 11
Figure 4 - Project document section	Page 11
Figure 5 - Project calendar	Page 12
Figure 7 – Create event procedure	Page 13
Figure 8 - Create new events -part A	Page 14
Figure 9 - Create new events - part B	Page 14
Figure 10 - Create doodle simple poll procedure	Page 15
Figure 11 - Post comments procedure	Page 16

Project Title: CHEST Contract No. FP7-611333
Project Coordinator: Engineering Ingegneria Informatica S.p.A. www.chest-project.eu

1 Executive summary

To enable efficient communication and document sharing between the consortium members, a web portal restricted for partners' internal usage has been set-up at the beginning of the project.

Version: v1.0

The internal portal is accessible by logging into a private area of the CHEST website: www.chest-project.eu




Figure 1 - CHEST partner login

The portal has two main functions:

- 1. act as repository of all the grant documents (templates, Grant Agreement, Consortium Agreement, guidelines, list of contacts, etc.) to support the management of the project;
- 2. be a management tool to exchange documents such as WPs, plan meetings, meeting minutes, deliverable records, project calendar entries, etc.

The internal website has been developed by PNO, at the very beginning of the project (end of M1), following as much as possible the needs and requests received/exchanged with the project coordinator (ENG).

2 Management web site

2.1 Access policy

Each person, associated to the partner organisations of CHEST, has their own user ID and password to access the portal. The main representative of each partner company will be responsible for defining and communicating to the James Craven and Olaf Swanzy the names of those authorised to access the internal portal.

Project Title: CHEST Contract No. FP7-611333

Project Coordinator: Engineering Ingegneria Informatica S.p.A. www.chest-project.eu

Page 7 of 16

In addition, Work Packages leaders are able to manage the folder of their own WP, organising and sharing the documentation with the people involved in the specific WP.

Version: v1.0

Different levels of access and management of the portal are active:

- The project members from PNO are the "administrator" and have the ability to upload/download documents in each folder, are able to create and delete folders and also are the only users authorised to associated users to the portal
- partners are allowed to download documents in each folder but can upload files only in specific folders. Partners are able to delete files only if they have created/uploaded that file, otherwise it's not possible
- WP leaders communicate to the PNO users how they want to structure their own WP folders, and these will create the subfolders as requested

2.2 Registration

Initially potential users create an account on PNO's innovation portal, "Innovation Place".

On registration, they inform James Craven and/or Olaf Swanzy of their desire to be given access to the CHEST partner portal, who then link their accounts and activate their access rights to it.

2.3 Autenthication

Authentication is by way of entering the users registered email address and a password. Password security is ensured as high by the registration procedure. Users are prompted to create a password of at least 8 characters, using a combination of upper and lower case letters, numbers and special characters. Users are given an indication of password security (low/medium/high). Passwords with a low security rating are not permitted.

In the event of a forgotten password, users can request a new temporary password which is emailed automatically to their registered email address. On login they are prompted to create a new, personal password.

2.4 Technology

The backend of the internal portal uses the technologies JAVA, Spring, ApacheSolr and Alfresco.

Project Title: CHEST Contract No. FP7-611333

Project Coordinator: Engineering Ingegneria Informatica S.p.A. www.chest-project.eu

Page 8 of 16

2.5 Functionality

The portal is composed by the following sections and tools to facilitate the management:

Sections of contents:

Project Partners: includes a list (organisation name, last name, first name and email)
 of all people linked to the portal

Version: v1.0

- Project Documents: this section is the document repository of the CHEST project where each partner is able to upload and download documents. The documents are stored in specific folders in order to facilitate the document search. Folders can be updated as necessary, and sub-folders created. The baseline folders include:
 - Budget
 - Call Information
 - Final Proposal
 - Literature
 - Meetings & Presentations
 - Partners Contributions
 - Partner Administrative Information
 - Project Description- Technical Part

Tools for management:

- **Project Calendar:** each user is able to add new events and delete the ones that he/she creates. Events in the calendar are visible to all users
- Doodle events: this section offers the possibility to collect opinion of all users for meetings, calls, events data, etc. Each user can create new doodles filling a specific online
- Doodle Simplepoll: this tool allows the consortium to make survey about a single topic, for example a location for a project workshop, with the possibility to select and answer from a choice of two or more options
- **Comments:** this section is a kind of internal forum where partners can discuss topics by creating new discussions or replying to an existing one

Project Title: CHEST Contract No. FP7-611333

Project Coordinator: Engineering Ingegneria Informatica S.p.A. www.chest-project.eu

Page 9 of 16

2.6 Sections of contents

Project Partners Section

"Project Partners" contains the list of the partners, sorted in alphabet order, with the mail contact of each organisation.

Version: v1.0



Figure 2 - Project partners

If another person needs access to the portal the main contact of the organisation should send a request to james.craven@pnoconsultants.com

2.6.1 Project Document Section

The project documents section is the **document repository** of the CHEST project where each partner is able to upload and download documents.

The documents will be stored in structured folders in order to facilitate the document search, as shown in Figure 3- Project document file structure

Project Title: CHEST Contract No. FP7-611333

Project Coordinator: Engineering Ingegneria Informatica S.p.A. www.chest-project.eu

Page 10 of 16

Version: v1.0

Figure 3 - Project document file structure

Folders can be created by a user with administrative rights.

Project Description Technical Part

On selecting a specific folder, users can view all subfolders or files stored within it.

Users have the ability to open subfolders, create new folders or upload documents, the layout of which is demonstrated in the diagram below:

Folder Title: Partners_Contribution
Share project documents
Documents shared:
WP5 WP4 WP3 WP2 WP1
Create New Folder New folder name: (Enter only alphanumeric chars. Do not use other chars, including spaces) Create folder
Upload a document
Tags: File: Browse No file selected.
Upload file

Figure 4 - Project document section

Project Title: CHEST Contract No. FP7-611333
Project Coordinator: Engineering Ingegneria Informatica S.p.A. www.chest-project.eu

Page 11 of 16

2.6.2 Tools for management

Calendar section

This section is the "living CHEST timelines". Each partner is able to add new events and delete the ones that he/she creates, and also each user is able to check the events created by the other partners.

Version: v1.0

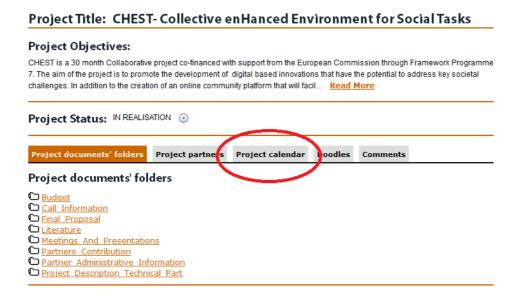


Figure 5 - Project calendar

To create new events the user should click on 'Add calendar event' button (Figure 5 - Project calendarCalendar event procedure) and fill in the Event Form (Errore. L'origine riferimento non è stata trovata.) adding event information such as Name, Description, date and hours. The form should be submitted by clicking on the 'Create event' button. After this step the event will be visible to the project consortium.

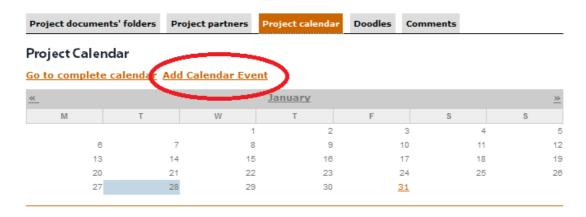


Figure 6 - Calendar event procedure

Project Title: CHEST Contract No. FP7-611333

Project Coordinator: Engineering Ingegneria Informatica S.p.A. www.chest-project.eu

Page 12 of 16

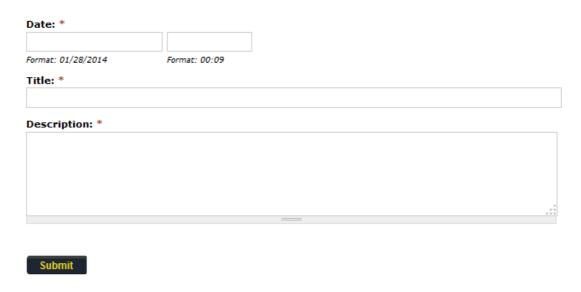


Figure 7 - Create event procedure

Doodle Section

This section is useful to collect opinion for meetings, calls, events data, etc. Each partner can create new doodles filling in the specific form (Figure 8 - Create new events -part A) with name, location and description of the event. To select time slots options is required to click on 'Next' button, and choose the preferred dates and hours (Figure 9 - Create new events -part B).

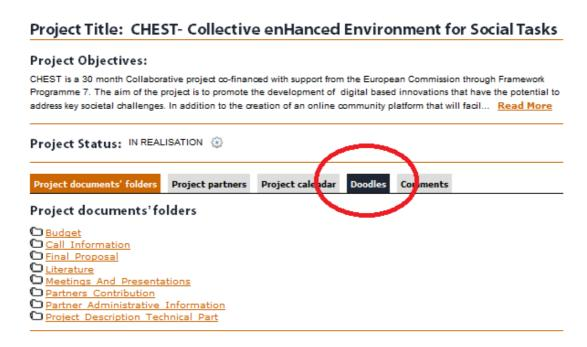


Figure 8 - Create new events -part A

Project Title: CHEST Contract No. FP7-611333

Project Coordinator: Engineering Ingegneria Informatica S.p.A. www.chest-project.eu

Page 13 of 16

Description:	
_	- : :
Select date	
29 Jan 2014 V	
Mon Tue Wed Th Fr Sat Su	
1 2 3 4 5	
6 7 8 9 10 11 12	
13 14 15 16 17 18 19	
20 21 22 23 24 25 26	
27 28 <mark>29</mark> 30 31	
Today »	
Add date to list	
Selected date(s):	
Use the calendar above to select the days, then add the options for the	the days. For example
select the day of tomorrow and add "AM", "PM" as options. You can a days.	use only upcoming
[X] 2014-01-27:	
[X] 2014-01-28:	
[X] 2014-01-29:	
Add column Remove last column	
Copy first row	

Figure 9 - Create new events - part B

Project Title: CHEST Contract No. FP7-611333
Project Coordinator: Engineering Ingegneria Informatica S.p.A. www.chest-project.eu

Page 14 of 16

Doodle simple section

This section allows the consortium to make survey about a topic, for example a location for a meeting, if you have any objection about external reviewers for the project, etc.

Version: v1.0

Each partner can propose a question (and possible answers) to the partners, which can vote for one or more answers (Figure 10 - Create doodle simple poll procedure).

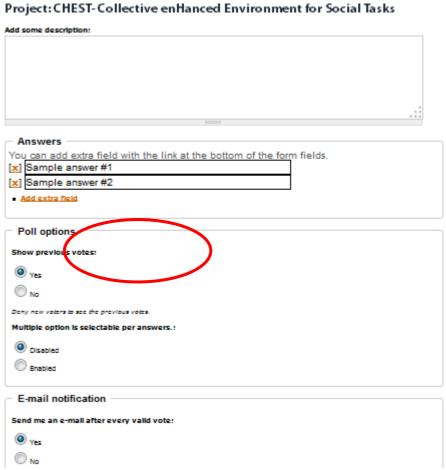


Figure 10 - Create doodle simple poll procedure

Project Title: CHEST Contract No. FP7-611333
Project Coordinator: Engineering Ingegneria Informatica S.p.A. www.chest-project.eu

Comments section

This section is an internal project forum where the partners can discuss topics by creating new discussions (Figure 11 - Post comments procedure) or replying to an existing one.

Version: v1.0

Project: CHEST- Collective enHanced Environment for Social Tasks Back to Manage Project
Comments
Post new comment
Subject:
Comment: *
 Web page addresses and e-mail addresses turn into links automatically. Lines and paragraphs break automatically.
Save

Figure 11 - Post comments procedure

Project Title: CHEST Contract No. FP7-611333
Project Coordinator: Engineering Ingegneria Informatica S.p.A. www.chest-project.eu

Page 16 of 16